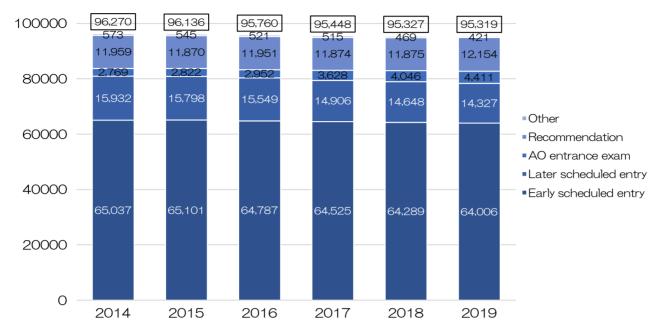
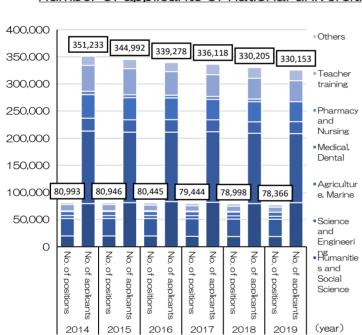
## 4. Admission



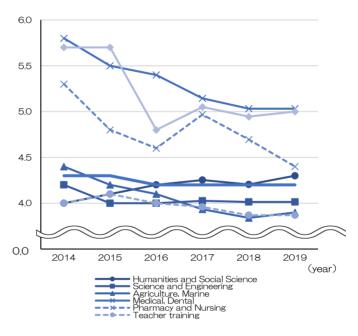
4-1. Number of students to be admitted by selection method of national universities

(Source) Prepared by JANU from MEXT "Overview of admission and selection for national public universities" (each



## <u>4-2. Number of students to be admitted and</u> <u>number of applicants of national universities</u>





	2014		2015		2016		2017		2018		2019	
	No. of positions	No. of applicants										
and Social	20,053	79,671	19,995	81,127	19,765	83,406	19,262	81,916	18,960	79,719	18,751	81,198
Science and Engineering	32,104	133,503	32,244	130,089	32,320	127,800	32,297	129,997	32,243	129,424	31,905	127,215
Agriculture, Marine	5,379	23,596	5,390	22,544	5,580	23,097	5,563	21,886	5,512	21,167	5,572	21,957
Medical, Dental	7,464	43,598	7,471	40,923	7,424	39,893	7,352	37,816	7,302	36,740	7,250	36,591
Pharmacy and Nursing	1,112	5,928	1,105	5,333	1,105	5,100	1,091	5,419	1,070	5,023	1,074	4,691
l eacher training	11,939	48,040	11,756	48,092	10,814	43,380	10,101	40,004	9,905	38,324	9,829	38,687
Others	2,942	16,897	2,985	16,884	3,437	16,602	3,778	19,080	4,006	19,808	3,985	19,814
Total	80,993	351,233	80,946	344,992	80,445	339,278	79,444	336,118	78,998	330,205	78,366	330,153

(Source) Prepared by JANU from MEXT "The status of accepted applications for national and public universities" (Each year)